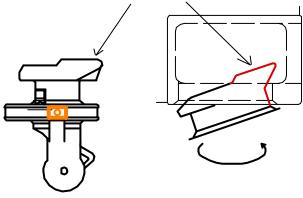
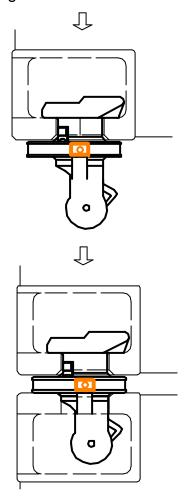
## **FULL AUTOMATIC TWIST LOCK FA-8**

# Setting (Before containr loading)

Upper fixed cone projecting

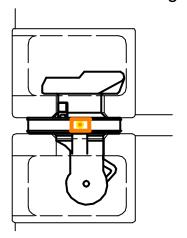


Insert upper fixed cone projecting into corner fitting and turn to counterclockwise. And then twist lock is automatically locked by locking mechanism.

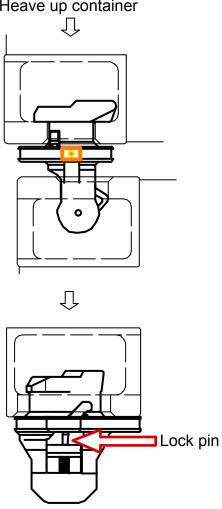


After stack container twist lock is locked automatically.

Take off (After container discharge)



Heave up container



Pushing lock pin to left, turn twist lock clockwise.

Twist lock comes down.




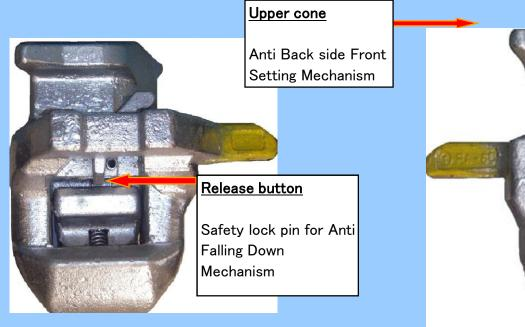
# TAIYO FULL-AUTOMATIC TWIST LOCK FA-8

### Parts name

#### **Twist Lock Indicator**

We can confirm whther twist lock is surely existing or not between container boxes







Never happen of miss setting and fall down